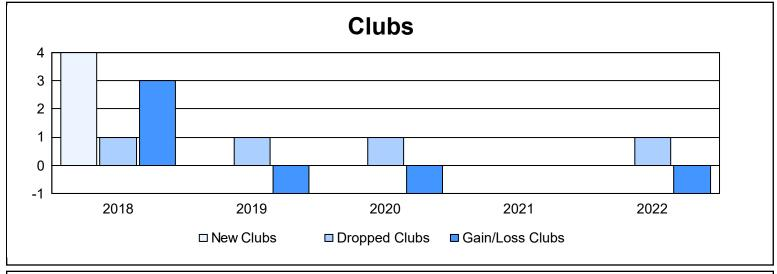
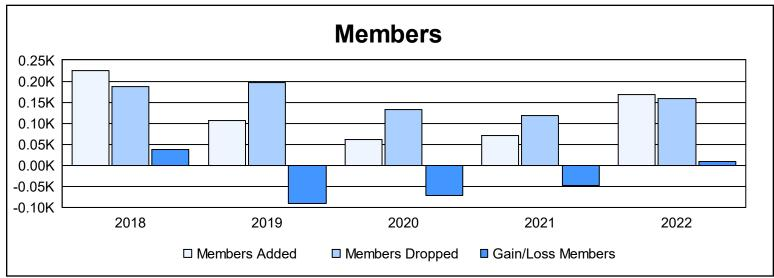
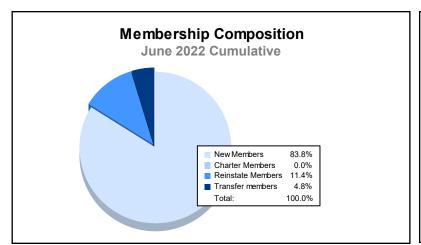
District 23 A

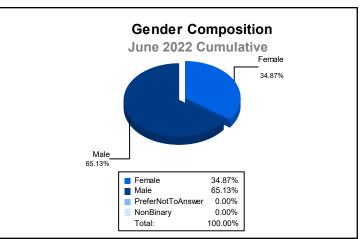
As of June 2022 Cumulative

Year	New Clubs	Dropped Clubs	Gain/ Loss Clubs	New Members	Charter Members	Reinstate Members	Transfer Members	Total Member Added	Total Members Dropped	Gain/ Loss Members
2017-2018	4	1	3	139	77	5	4	225	187	38
2018-2019	0	1	-1	94	1	5	6	106	197	-91
2019-2020	0	1	-1	52	1	4	4	61	133	-72
2020-2021	0	0	0	64	2	2	3	71	118	-47
2021-2022	0	1	-1	140	0	19	8	167	158	9
Average	1	1	0	98	16	7	5	126	159	-33









MBR0065 Page 2 of 2 8/10/2022 3:04:50PM